The Golden Ratio Encoder

Ingrid Daubechies, Fellow, IEEE, C. Sinan Güntürk, Yang Wang, and Özgür Yılmaz, Member, IEEE

Abstract—This paper proposes a novel Nyquist-rate analog-todigital (A/D) conversion algorithm which achieves exponential accuracy in the bit-rate despite using imperfect components. The proposed algorithm is based on a robust implementation of a *betaencoder* with $\beta = \phi = (1 + \sqrt{5})/2$, the *golden ratio*. It was previously shown that beta-encoders can be implemented in such a way that their exponential accuracy is robust against threshold offsets in the quantizer element. This paper extends this result by allowing for imperfect analog multipliers with imprecise gain values as well. Furthermore, a formal computational model for algorithmic encoders and a general test bed for evaluating their robustness is proposed.

Index Terms—Analog-to-digital conversion, beta encoders, beta expansions, golden ratio, quantization, robustness.

I. INTRODUCTION

T HE aim of A/D conversion is to quantize analog signals, i.e., to represent signals which take their values in the continuum by finite bitstreams. Basic examples of analog signals include audio signals and natural images. Typically, the signal is first sampled on a grid in its domain, which is sufficiently dense so that perfect (or near-perfect) recovery from the acquired sample values is ensured by an appropriate sampling theorem. The next stage of A/D conversion consists of replacing the sequence of continuous-valued signal samples with a sequence of discrete-valued quantized signal, which is then coded suitably for further stages of the digital pipeline.

Over the years, A/D conversion systems have evolved into two main categories: *Nyquist-rate* converters and *oversampling* converters. Nyquist-rate analog-to-digital converters (ADCs) operate in a memoryless fashion in that each signal sample is quantized separately; the goal is to approximate each sample value as closely as possible using a given bit-budget, e.g., the number of bits one is allowed to use to quantize each sample. In this case, the analog objects of interest reduce to real

Manuscript received August 31, 2008; revised February 20, 2010. Date of current version September 15, 2010. I. Daubechies was supported in part by the NSF Grant DMS-0504924. C. S. Güntürk was supported in part by NSF Grant CCF-0515187, in part by an Alfred P. Sloan Research Fellowship, and in part by an NYU Goddard Fellowship. Y. Wang was supported in part by NSF Grant DMS-0410062. Ö. Yılmaz was supported in part by an NSERC Discovery Grant.

I. Daubechies is with the Department of Mathematics and with the Program in Applied and Computational Mathematics, Princeton University, Princeton, NJ 08544 USA (e-mail: ingrid@math.princeton.edu).

C. S. Güntürk is with the Courant Institute of Mathematical Sciences, New York University, New York, NY 10012 USA (e-mail: gunturk@courant.nyu.edu).

Y. Wang is with the Department of Mathematics, Michigan State University, East Lansing, MI 48824 USA (e-mail: ywang@math.msu.edu).

Ö. Yılmaz is with the Department of Mathematics, The University of British Columbia, Vancouver, BC V6T 1Z2 Canada (e-mail: oyilmaz@math.ubc.ca).

Communicated by E.-H. Yang, Associate Editor for Source Coding. Color versions of one or more of the figures in this paper are available online

at http://ieeexplore.ieee.org. Digital Object Identifier 10.1109/TIT.2010.2059750 numbers in some interval, say [0,1]. The overall accuracy of Nyquist-rate conversion is thus proportionate to the accuracy with which each sample is quantized, provided a suitably stable reconstruction filter is used at the digital-to-analog (D/A) conversion stage. The popular Pulse Code Modulation (PCM) is based on Nyquist-rate conversion. In contrast, oversampling ADCs incorporate memory elements (i.e., feedback) in their structure so that the quantized value of each sample depends on other (prior) sample values and their quantization. The overall accuracy of such converters can only be assessed by comparing the continuous input signal with the continuous output signal obtained from the quantized sequence after the D/A conversion stage. This is because signal samples are quantized collectively and the resolution of the quantization alphabet is typically very coarse. In fact, an oversampling ADC can operate with even a one-bit quantization alphabet, provided the oversampling ratio is sufficiently high.

The type of ADC that is most suitable for a given application depends on many parameters such as the given bandwidth, the desired conversion speed, the desired conversion accuracy, and the given precision of the analog circuit elements. Nyquist rate converters can deal with high-bandwidth input signals and operate relatively fast, but require high-precision circuit elements. Oversampling converters, on the other hand, have to work with lower-bandwidth input signals, but can incorporate low-cost, imprecise analog components. One of the main reasons why oversampling converters have been very popular is this *robustness* property [1], [2].

Robustness of an ADC depends on the very algorithm it is based on. For example, PCM is typically based on successive approximation, and oversampling converters are based on sigma-delta ($\Sigma\Delta$) modulation [1]–[3]. $\Sigma\Delta$ modulation itself comes in a wide variety of schemes, each one providing a different level of accuracy for a given oversampling ratio (or bit-budget). Under perfect operating conditions, i.e., using precise circuit elements and without noise, the accuracy of $\Sigma\Delta$ modulation falls short of the asymptotically optimal¹ exponential accuracy of PCM [4], even though a lesser form of exponential accuracy can be achieved with $\Sigma\Delta$ modulation as well [5]. On the other hand, when nonideal (and, therefore, more realistic) circuits are considered, $\Sigma\Delta$ modulation is known to perform better. This robustness is largely attributed to the redundant set of output codes that $\Sigma\Delta$ modulation produces (see, e.g., [6]). However, the rate-distortion limits of A/D conversion, be in oversampled or Nyquist settings, is in general not well understood. This paper will focus on Nyquist-rate ADCs and introduce a novel encoding algorithm in this setting, called the golden ratio encoder (GRE), which will be shown to possess superior robustness and accuracy properties. To explain what we mean by this, we first present below the robustness

¹In Section II-A, we define a precise notion of *asymptotically rate-optimal* encoders.

issues of two Nyquist-rate ADC algorithms, the successive approximation algorithm of PCM, and a robust improvement to PCM based on fractional base expansions (beta-encoders) that has been proposed more recently.

A. Pulse Code Modulation (PCM)

Let $x \in [0, 1]$. The goal is to represent x by a finite bitstream, say, of length N. The most straightforward approach is to consider the standard binary (base-2) representation of x

$$x = \sum_{n=1}^{\infty} b_n 2^{-n}, \quad b_n \in \{0, 1\}$$
(1)

and to let x_N be the N-bit truncation of the infinite series in (1), i.e.,

$$x_N = \sum_{n=1}^N b_n 2^{-n}.$$
 (2)

It is easy to see that $|x - x_N| \le 2^{-N}$ so that (b_1, b_2, \ldots, b_N) provide an *N*-bit quantization of *x* with *distortion* not more than 2^{-N} . This method provides the most efficient memoryless encoding in a rate-distortion sense.

As our goal is analog-to-digital conversion, the next natural question is how to compute the bits b_n on an analog circuit. One popular method to obtain b_n , called successive approximation, extracts the bits using a recursive operation. Let $x_0 = 0$ and suppose x_n is as in (2) for $n \ge 1$. Define $u_n := 2^n(x - x_n)$ for $n \ge 0$. It is easy to see that the sequence $(u_n)_0^\infty$ satisfies the recurrence relation

$$u_n = 2u_{n-1} - b_n, \quad n = 1, 2, \dots,$$
 (3)

and the bits can simply be extracted via the formula

$$b_n = \lfloor 2u_{n-1} \rfloor = \begin{cases} 1, & u_{n-1} \ge \frac{1}{2} \\ 0, & u_{n-1} < \frac{1}{2}. \end{cases}$$
(4)

Note that the relation (3) is the *doubling map* in disguise; $u_n = T(u_{n-1})$, where $T: u \mapsto 2u \pmod{1}$.

The successive approximation algorithm as presented above provides an algorithmic circuit implementation that computes the bits b_n in the binary (base-2) expansion of x while keeping all quantities $(u_n \text{ and } b_n)$ macroscopic and bounded, which means that these quantities can be held as realistic and measurable electric charges. However, the base-2 representation together with the successive approximation algorithm is not the most popular choice as an A/D conversion method, even though it is the most popular choice as a digital encoding format. This is mainly because of its lack of robustness. As said above, analog circuits are never precise, suffering from arithmetic errors (e.g., through nonlinearity) as well as from quantizer errors (e.g., threshold offset), simultaneously being subject to thermal noise. Consequently, all mathematical relations hold only approximately, and all quantities are approximately equal to their theoretical values. In the case of the algorithm described in (3) and (4), this means that the approximation error will exceed acceptable bounds after only a finite (small) number of iterations due to the fact that the dynamics of the above doubling map has "sensitive dependence on initial conditions".

From a theoretical point of view, the imprecision problem associated to the successive approximation algorithm is perhaps not a sufficient reason to discard the base-2 representation out of hand. After all, we do not have to use the specific algorithm in (3) and (4) to extract the bits, and conceivably there could be better, i.e., more resilient, algorithms to evaluate $b_n(x)$ for each x. However, the root of the real problem lies deeper: the bits in the base-2 representation are essentially uniquely determined, and are ultimately computed by a greedy method. Since $2^{-n} =$ $2^{-n-1} + 2^{-n-2} + \cdots$, there exists essentially no choice other than to set b_n according to (4). (A possible choice exists for x of the form $x = k2^{-m}$, with k an odd integer, and even then, only the bit b_m can be chosen freely: for the choice $b_m = 0$, one has $b_n = 1$ for all n > m; for the choice $b_m = 1$, one has $b_n = 0$ for all n > m.) It is clear that there is no way to recover from an erroneous bit computation: if the value 1 is assigned to b_n even though $x < x_{n-1} + 2^{-n}$, then this causes an "overshoot" from which there is no way to "back up" later. Similarly assigning the value 0 to b_n when $x > x_{n-1} + 2^{-n}$ implies a "fall-behind" from which there is no way to "catch up" later.

Due to this lack of robustness, the base-2 representation is not the preferred quantization method for A/D conversion. For similar reasons, it is also generally not the preferred method for D/A conversion.

B. Beta Encoders

It turns out that fractional base β -representations (β -expansions) are more error resilient [4], [7]–[10]. Fix $1 < \beta < 2$. It is well known that every x in [0, 1] (in fact, in $[0, (\beta - 1)^{-1}]$) can be represented by an infinite series

$$x = \sum_{n=1}^{\infty} b_n \beta^{-n} \tag{5}$$

with an appropriate choice of the bit sequence (b_n) . Such a sequence can be obtained via the following modified successive approximation algorithm: Define $u_n = \beta^n (x - x_n)$. Then the bits b_n obtained via the recursion

$$u_{n} = \beta u_{n-1} - b_{n}$$

$$b_{n} = \begin{cases} 0, & u_{n-1} \le a \\ 0 \text{ or } 1, & u_{n-1} \in (a, b) \\ 1, & u_{n-1} \ge b \end{cases}$$
(6)

satisfy (5) whenever $1/\beta \leq a \leq b \leq 1/\beta(\beta-1)$. If $a = b = 1/\beta$, the above recursion is called the greedy selection algorithm; if $a = b = 1/\beta(\beta-1)$ it is the lazy selection algorithm. The intermediate cases correspond to what we call cautious selection. An immediate observation is that many distinct β -representations in the form (5) are now available. In fact, it is known that for any $1 < \beta < 2$, almost all numbers (in the Lebesgue measure sense) have uncountably many distinct β -representations [11]. Although N-bit truncated β -representations are only accurate to within $O(\beta^{-N})$, which is inferior to the accuracy of a base-2 representation, the redundancy of β -representation makes it an appealing alternative since it is possible to recover from (certain) incorrect bit computations. In particular, if these mistakes result from an unknown threshold offset in the quantizer, then it turns out that a *cautious* selection algorithm (rather

than the greedy or the lazy selection algorithms) is robust provided a bound for the offset is known [4]. In other words, perfect encoding is possible with an imperfect (flaky) quantizer whose threshold value fluctuates in the interval $(1/\beta, 1/\beta(\beta - 1))$.

It is important to note that a circuit that computes truncated β -representations by implementing the recursion in (6) has two critical parameters: the quantizer threshold (which, in the case of the "flaky quantizer", is the pair (a, b)) and the multiplier β . As discussed above, β -encoders are robust with respect to the changes in the quantizer threshold. On the other hand, they are *not robust* with respect to the value of β (see Section II-C for a discussion). A partial remedy for this has been proposed in [8] which enables one to recover the value of β with the required accuracy, provided its value varies smoothly and slowly from one clock cycle to the next.

C. Accuracy and Robustness

The above discussion highlights the fact that accuracy and robustness are two of the main design criteria for ADCs. The accuracy of an ADC is typically defined in terms of the relation between the bit rate and the associated distortion, as mentioned above and formalized in the next section. For example, we say that an ADC is exponentially accurate if the distortion is bounded by an exponential function of the bit rate. On the other hand, robustness is harder to assess numerically. A quantitative measure of accuracy together with a numerical assessment of the robustness properties of ADCs seems to be absent in the literature (even though an early attempt was made in [4]). In this paper, we shall analyze the implementation of a wide class of ADCs, including PCM with successive approximation, beta encoders, and $\Sigma\Delta$ modulators, via a new computational model framework. This model framework incorporates directed acyclic graphs (DAGs) along with certain scalar circuit parameters that are used to define algorithmic converters, and makes it possible to formally investigate whether a given ADC is robust with respect to any of its circuit parameters.

D. Contribution of This Paper

In Section II-C, we specify the DAG models and the associated parameters of the ADCs that we discussed above. We show that oversampling ADCs (based on $\Sigma\Delta$ modulation) are robust with respect to their full parameter set. However, the accuracy of such converters is only inverse polynomial in the bit rate. Beta encoders, on the other hand, achieve exponential accuracy, but they are not robust with respect to certain circuit parameters (see discussion Section II-C).

Our main contribution in this paper is a novel ADC which we call the golden ratio encoder (GRE). GRE computes β -representations with respect to base $\beta = \phi = (1 + \sqrt{5})/2$ via an implementation that does not fit into one of the above outlined algorithms for β -representations. We show that GRE is robust with respect to its full parameter set in its DAG model, while enjoying exponential accuracy $O(\phi^{-N})$ in the bit rate N. To our knowledge, GRE is the first example of such a scheme.

E. Paper Outline

In Section II-A, we introduce notation and basic terminology. In Section II-B, we review and formalize fundamental properties of *algorithmic converters*. Section II-C introduces a computational model for algorithmic converters, formally defines robustness for such converters, and reviews, within the established framework, the robustness properties of several algorithmic ADCs in the literature. Section III is devoted to GRE and its detailed study. In particular, Sections III-A and III-B, we introduce the algorithm underlying GRE and establish basic approximation error estimates. In Section III-C, we give our main result, i.e., we prove that GRE is robust in its full parameter set. Sections III-D–III-F discuss several additional properties of GRE. Finally, in Section IV, we comment on how one can construct "higher-order" versions of GRE.

II. ENCODING, ALGORITHMS AND ROBUSTNESS

A. Basic Notions for Encoding

We denote the space of analog objects to be quantized by X. More precisely, let X be a compact metric space with metric d_X . Typically, d_X will be derived from a norm $\|\cdot\|$ defined in an ambient vector space, via $d_X(x, y) = \|x - y\|$. We say that E_N is an *N*-bit encoder for X if E_N maps X to $\{0,1\}^N$. An infinite family of encoders $\{E_N\}_1^\infty$ is said to be progressive if it is generated by a single map $E : X \mapsto \{0,1\}^N$ such that for $x \in X$

$$E_N(x) = (E(x)_0, E(x)_1, \dots, E(x)_{N-1}).$$
(7)

In this case, we will refer to E as the generator, or sometimes simply as the encoder, a term which we will also use to refer to the family $\{E_N\}_1^\infty$.

We say that a map D_N is a *decoder* for E_N if D_N maps the range of E_N to some subset of X. Once X is an infinite set, E_N can never be one-to-one; hence, analog-to-digital conversion is inherently lossy. We define the *distortion* of a given encoder-decoder pair (E_N, D_N) by

$$\delta_X(E_N, D_N) := \sup_{x \in X} d_X(x, D_N(E_N(x))) \tag{8}$$

and the *accuracy* of E_N by

$$\mathcal{A}(E_N) := \inf_{D_N: \{0,1\}^N \mapsto X} \delta_X(E_N, D_N).$$
(9)

The compactness of X ensures that there exists a family of encoders $\{E_N\}_1^\infty$ and a corresponding family of decoders $\{D_N\}_1^\infty$ such that $\delta_X(E_N, D_N) \to 0$ as $N \to \infty$; i.e., all $x \in X$ can be recovered via the limit of $D_N(E_N(x))$. In this case, we say that the family of encoders $\{E_N\}_1^\infty$ is *invertible*. For a progressive family generated by $E : X \mapsto \{0,1\}^N$, this actually implies that E is one-to-one. Note, however, that the supremum over x in (8) imposes uniformity of approximation, which is slightly stronger than mere invertibility of E.

An important quality measure of an encoder is the rate at which $\mathcal{A}(E_N) \to 0$ as $N \to \infty$. There is a limit to this rate which is determined by the space X. (This rate is connected to the Kolmogorov ϵ -entropy of X, $\mathcal{H}_{\epsilon}(X)$, defined to be the base-2 logarithm of the smallest number k such that there exists an ϵ -net for X of cardinality k [12]. If we denote the map $\epsilon \mapsto \mathcal{H}_{\epsilon}(X)$ by φ , i.e., $\varphi(\epsilon) = \mathcal{H}_{\epsilon}(X)$, then the infimum of $\mathcal{A}(E_N)$ over all possible encoders E_N is roughly equal to $\varphi^{-1}(N)$.) Let us denote the performance of the optimal encoder by the number

$$\mathcal{A}_N(X) := \inf_{E_N: X \mapsto \{0,1\}^N} \mathcal{A}(E_N).$$
(10)

In general, an optimal encoder may be impractical, and a compromise is sought between optimality and practicality. It is, however, desirable when designing an encoder that its performance is close to optimal. We say that a given family of encoders $\{E_N\}_1^\infty$ is asymptotically rate-optimal for X, if there exists a sequence $r_N \to 0$ such that

$$\mathcal{A}(E_{N(1+r_N)}) \le \mathcal{A}_N(X) \tag{11}$$

for all N. Here r_N represents the fraction of additional bits that need to be sent to guarantee the same reconstruction accuracy as the optimal encoder using N bits.

An additional important performance criterion for an ADC is whether the encoder is robust against perturbations. Roughly speaking, this robustness corresponds to the requirement that for all encoders $\{E_N\}$ that are small (and mostly unknown) perturbations of the original invertible family of encoders $\{E_N\}$, it is still true that $\mathcal{A}(\dot{E}_N) \to 0$, possibly at the same rate as E_N , using the same decoders. The magnitude of the perturbations, however, need not be measured using the Hamming metric on $\{0,1\}^X$ (e.g., in the form $\sup_{x \in X} d_H(E_N(x), \tilde{E}_N(x))$). It is more realistic to consider perturbations that directly have to do with how these functions are computed in an actual circuit, i.e., using small building blocks (comparators, adders, etc.). It is often possible to associate a set of internal parameters with such building blocks, which could be used to define appropriate metrics for the perturbations affecting the encoder. From a mathematical point of view, all of these notions need to be defined carefully and precisely. For this purpose, we will focus on a special class of encoders, so-called *algorithmic converters*. We will further consider a computational model for algorithmic converters and formally define the notion of robustness for such converters.

B. Algorithmic Converters

By an algorithmic converter, we mean an encoder that can be implemented by carrying out an autonomous operation (the algorithm) iteratively to compute the bit representation of any input x. Many ADCs of practical interest, e.g., $\Sigma\Delta$ modulators, PCM, and beta-encoders, are algorithmic encoders. Fig. 1 shows the block diagram of a generic algorithmic encoder.

Let \mathcal{U} denote the set of possible "states" of the converter circuit that get updated after each iteration (clock cycle). More precisely, let

$$Q: X \times \mathcal{U} \mapsto \{0, 1\}$$

be a "quantizer" and let

$$F: X \times \mathcal{U} \mapsto \mathcal{U}$$

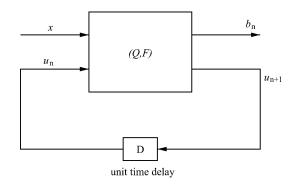


Fig. 1. Block diagram describing an algorithmic encoder.

be the map that determines the state of the circuit in the next clock cycle given its present state. After fixing the initial state of the circuit u_0 , the circuit employs the pair of functions (Q, F) to carry out the following iteration:

$$\begin{cases} b_n = Q(x, u_n) \\ u_{n+1} = F(x, u_n) \end{cases}, \quad n = 0, 1, \dots$$
 (12)

This procedure naturally defines a progressive family of encoders $\{E_N\}_1^\infty$ with the generator map E given by

$$E(x)_n := b_n, \quad n = 0, 1, \dots$$

We will write AE(Q, F) to refer to the algorithmic converter defined by the pair (Q, F) and the implicit initial condition u_0 . If the generator E is invertible (on E(X)), then we say that the converter is invertible, as well.

Definition 1 (1-Bit Quantizer): We define the 1-bit quantizer with threshold value τ to be the function

$$q_{\tau}(u) := \begin{cases} 0, & u < \tau \\ 1, & u \ge \tau. \end{cases}$$
(13)

Examples of Algorithmic Encoders:

1. Successive approximation algorithm for PCM. The successive approximation algorithm sets $u_0 = x \in [0,2]$, and computes the bits b_n , $n = 0, 1, \ldots$, in the binary expansion $x = \sum_{0}^{\infty} b_n 2^{-n}$ via the iteration

$$\left\{ \begin{array}{c} b_n = q_1(u_n) \\ u_{n+1} = 2(u_n - b_n) \end{array} \right\}, \quad n = 0, 1, \dots$$
 (14)

Defining $Q(x, u) = q_1(u)$ and $F(x, u) = 2(u-q_1(u))$, we obtain an invertible algorithmic converter for X = [0, 2]. A priori, we can set $\mathcal{U} = \mathbb{R}$, though it is easily seen that all the u_n remain in [0, 2].

 Beta-encoders with successive approximation implementation [4]. Let β ∈ (1, 2). A β-representation of x is an expansion of the form x = ∑₀[∞] b_nβ⁻ⁿ, where b_n ∈ {0,1}. Unlike a base-2 representation, almost every x has infinitely many such representations. One class of expansions is found via the iteration

$$\left\{ \begin{array}{c} b_n = q_\tau(u_n) \\ u_{n+1} = \beta(u_n - b_n) \end{array} \right\}, \quad n = 0, 1, \dots,$$
 (15)

where $u_0 = x \in [0, \beta/(\beta - 1)]$. The case $\tau = 1$ corresponds to the "greedy" expansion, and the case $\tau =$

 $1/(\beta - 1)$ to the "lazy" expansion. All values of $\tau \in [1, 1/(\beta - 1)]$ are admissible in the sense that the u_n remain bounded, which guarantees the validity of the inversion formula. Therefore, the maps $Q(x, u) = q_{\tau}(u)$, and $F(x, u) = \beta(u - q_{\tau}(u))$ define an invertible algorithmic encoder for $X = [0, \beta]$. It can be checked that all u_n remain in a bounded interval \mathcal{U} independently of τ .

3. First-order $\Sigma\Delta$ with constant input. Let $x \in [0, 1]$. The first-order $\Sigma\Delta$ (Sigma-Delta) ADC sets the value of $u_0 \in [0, 1]$ arbitrarily and runs the following iteration:

$$\left\{ \begin{array}{c} b_n = q_1(u_n + x) \\ u_{n+1} = u_n + x - b_n \end{array} \right\}, \quad n = 0, 1, \dots$$
 (16)

It is easy to show that $u_n \in [0, 1]$ for all n, and the boundedness of u_n implies

$$x = \lim_{N \to \infty} \frac{1}{N} \sum_{n=1}^{N} b_n \tag{17}$$

that is, the corresponding generator map E is invertible. For this invertible algorithmic encoder, we have $X = [0,1], U = [0,1], Q(x,u) = q_1(u+x)$, and $F(x,u) = u + x - q_1(u+x)$.

kth-order ∑∆ with constant input. Let ∆ be the forward difference operator defined by (∆u)_n = u_{n+1} - u_n. A kth-order ∑∆ ADC generalizes the scheme in Example 3 by replacing the first-order difference equation in (16) with

$$(\Delta^k u)_n = x - b_n, \quad n = 0, 1, \dots,$$
 (18)

which can be rewritten as

$$u_{n+k} = \sum_{j=0}^{k-1} a_j^{(k)} u_{n+j} + x - b_n, \quad n = 0, 1, \dots,$$
(19)

where $a_j^{(k)} = (-1)^{k-1-j} {k \choose j}$. Here $b_n \in \{0,1\}$ is computed by a function Q of x and the previous k state variables u_n, \ldots, u_{n+k-1} , which must guarantee that the u_n remain in some bounded interval for all n, provided that the initial conditions u_0, \ldots, u_{k-1} are picked appropriately. If we define the vector state variable $\mathbf{u}_n = [u_n, \ldots, u_{n+k-1}]^{\top}$, then it is apparent that we can rewrite the above equations in the form

$$\begin{cases} b_n = Q(x, \mathbf{u}_n) \\ \mathbf{u}_{n+1} = \mathbf{L}_k \mathbf{u}_n + x\mathbf{e} - b_n \mathbf{e} \end{cases}, \quad n = 0, 1, \dots, \quad (20)$$

where \mathbf{L}_k is the $k \times k$ companion matrix defined by

$$\mathbf{L}_{k} := \begin{bmatrix} 0 & 1 & 0 & \cdots & 0 \\ 0 & 0 & 1 & \cdots & 0 \\ \vdots & \vdots & \ddots & \vdots \\ 0 & 0 & \cdots & 1 \\ a_{0}^{(k)} & a_{1}^{(k)} & \cdots & a_{k-1}^{(k)} \end{bmatrix}$$
(21)

and $\mathbf{e} = [0, \dots, 0, 1]^{\top}$. If Q is such that there exists a set $\mathcal{U} \subset \mathbb{R}^k$ with the property $\mathbf{u} \in \mathcal{U}$ implies $F(x, \mathbf{u}) := \mathbf{L}_k \mathbf{u} + (x - Q(x, \mathbf{u}))\mathbf{e} \in \mathcal{U}$ for each $x \in X$, then it is guaranteed that the u_n are bounded, i.e., the scheme is *stable*. Note that any stable kth order scheme is also a first order scheme with respect to the state variable $(\Delta^{k-1}u)_n$. This



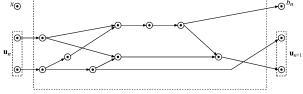


Fig. 2. Sample DAG model for the function pair (Q, F).

implies that the inversion formula (17) holds, and, therefore, (20) defines an invertible algorithmic encoder. Stable $\Sigma\Delta$ schemes of arbitrary order k have been devised in [13] and in [5]. For these schemes X is a proper subinterval of [0, 1].

C. Computational Model for Algorithmic Encoders and Formal Robustness

Next, we focus on a crucial property that is required for any ADC to be implementable in practice. As mentioned before, any ADC must perform certain arithmetic (computational) operations (e.g., addition, multiplication), and Boolean operations (e.g., comparison of some analog quantities with predetermined reference values). In the analog world, these operations cannot be done with infinite precision due to physical limitations. Therefore, the algorithm underlying a practical ADC needs to be robust with respect to implementation imperfections.

In this section, we shall describe a computational model for algorithmic encoders that includes all the examples discussed above and provides us with a formal framework in which to investigate others. This model will also allow us to formally define robustness for this class of encoders, and make comparisons with the state-of-the-art converters.

Directed Acyclic Graph Model: Recall (12) which (along with Fig. 1) describes one cycle of an algorithmic encoder. So far, the pair (Q, F) of maps has been defined in a very general context and could have arbitrary complexity. In this section, we would like to propose a more realistic computational model for these maps. Our first assumption will be that $X \subset \mathbb{R}$ and $\mathcal{U} \subset \mathbb{R}^d$.

A directed acyclic graph (DAG) is a directed graph with no directed cycles. In a DAG, a source is a node (vertex) that has no incoming edges. Similarly, a sink is a node with no outgoing edges. Every DAG has a set of sources and a set of sinks, and every directed path starts from a source and ends at a sink. Our DAG model will always have d+1 source nodes that correspond to x and the d-dimensional vector \mathbf{u}_n , and d+1 sink nodes that correspond to b_n and the *d*-dimensional vector \mathbf{u}_{n+1} . This is illustrated in Fig. 2 which depicts the DAG model of an implementation of the Golden Ratio Encoder (see Section III and Fig. 4). Note that the feedback loop from Fig. 1 is not a part of the DAG model; therefore, the nodes associated to x and \mathbf{u}_n have no incoming edges in Fig. 2. Similarly the nodes associated to b_n and \mathbf{u}_{n+1} have no outgoing edges. In addition, the node for x, even when x is not actually used as an input to (Q, F), will be considered only as a source (and not as a sink).

In our DAG model, a node which is not a source or a sink will be associated with a *component*, i.e., a computational device with inputs and outputs. Mathematically, a component is

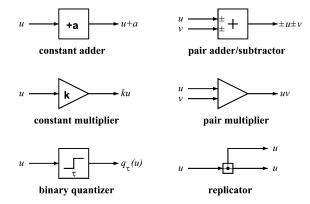


Fig. 3. Representative class of components in an algorithmic encoder.

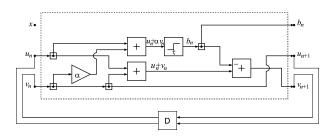


Fig. 4. Block diagram of the Golden Ratio Encoder (Section III) corresponding to the DAG model in Fig. 2.

simply a function (of smaller "complexity") selected from a given fixed class. In the setting of this paper, we shall be concerned with only a restricted class of basic components: constant adder, pair adder/subtractor, constant multiplier, pair multiplier, binary quantizer, and replicator. These are depicted in Fig. 3 along with their defining relations, except for the binary quantizer, which was defined in (13). Note that a component and the node at which it is placed should be consistent, i.e., the number of incoming edges must match the number of inputs of the component, and the number of outgoing edges must match the number of outputs of the component.

When the DAG model for an algorithmic encoder defined by the pair (Q, F) employs the ordered k-tuple of components $C = (C_1, \ldots, C_k)$ (including repetitions), we will denote this encoder by AE(Q, F, C).

Robustness: We would like to say that an invertible algorithmic encoder AE(Q, F) is *robust* if $AE(\tilde{Q}, \tilde{F})$ is also invertible for any (\tilde{Q}, \tilde{F}) in a given neighborhood of (Q, F) and if the generator E of AE(Q, F) has an inverse D defined on $\{0, 1\}^{\mathbb{N}}$ that is also an inverse for the generator \tilde{E} of $AE(\tilde{Q}, \tilde{F})$. To make sense of this definition, we need to define the meaning of "neighborhood" of the pair (Q, F).

Let us consider an algorithmic encoder AE(Q, F, C) as described above. Each component C_j in C may incorporate a vector λ_j of parameters (allowing for the possibility of the null vector). Let $\lambda = (\lambda_1, \dots, \lambda_k)$ be the aggregate parameter vector of such an encoder. We will then denote C by $C(\lambda)$.

Let Λ be a space of parameters for a given algorithmic encoder and consider a metric ρ_{Λ} on Λ . We now say that $AE(Q, F, C(\lambda_0))$ is *robust* if there exists a $\delta > 0$ such that $AE(Q, F, C(\lambda))$ is invertible for all λ with $\rho_{\Lambda}(\lambda, \lambda_0) \leq \delta$ with a common inverse. Similarly, we say that $AE(Q, F, C(\lambda_0))$ is robustin approximation if there exists a $\delta > 0$ and a family of decoders $\{D_N\}_1^\infty$ such that

$$\delta_X(\tilde{E}_N, D_N) \le C\mathcal{A}(E_N)$$

for all $\tilde{E}_N = \tilde{E}_N(Q, F, \lambda)$ with $\rho_\Lambda(\lambda, \lambda_0) \leq \delta$, where $E_N = E_N(Q, F, \lambda_0)$ and C > 0 is a constant that is independent of N.

From a practical point of view, if an algorithmic encoder $AE(Q, F, C(\lambda_0))$ is robust, and is implemented with a perturbed parameter λ instead of the intended λ_0 , one can still obtain arbitrarily good approximations of the original analog object without knowing the actual value of λ . However, here we still assume that the "perturbed" encoder is algorithmic, i.e., we use the same perturbed parameter value λ at each clock cycle. In practice, however, many circuit components are "flaky", that is, the associated parameters vary at each clock cycle. We can describe such an encoder again by (12); however, we need to replace (Q, F) by $(Q_{\lambda^n}, F_{\lambda^n})$, where $\{\lambda^n\}_1^\infty$ is the sequence of the associated parameter vectors. With an abuse of notation, we denote such an encoder by $AE(Q_{\lambda^n}, F_{\lambda^n})$ (even though this is clearly not an algorithmic encoder in the sense of Section II-B). Note that if $\{\lambda^n\}_1^\infty = \lambda_0^N$, i.e., $\lambda^n = \lambda_0$ for all n, the corresponding encoder is $AE(Q, F, C(\lambda_0))$. We now say that $AE(Q, F, C(\lambda_0))$ is strongly robust if there exists $\delta > 0$ such that AE $(Q_{\lambda^n}, F_{\lambda^n})$ is invertible for all $\{\lambda^n\}_1^\infty$ with $\rho_{\Lambda^{\mathbb{N}}}(\{\lambda^n\}_1^\infty, \lambda_0^{\mathbb{N}}) \leq \delta$ with a common inverse. Here, $\Lambda^{\mathbb{N}}$ is the space of parameter sequences for a given converter, and $\rho_{\Lambda^{\mathbb{N}}}$ is an appropriate metric on $\Lambda^{\mathbb{N}}$. Similarly, we call an algorithmic encoder strongly robust in approximation if there exists $\delta > 0$ and a family $\{D_N\}_1^\infty$ such that

$$\delta_X(\tilde{E}_N^{\mathbf{f}}, D_N) \le C\mathcal{A}(E_N)$$

for all flaky encoders $\tilde{E}_N^{f} = \tilde{E}_N^{f}(Q_{\lambda_n}, F_{\lambda_n})$ with $\rho_N(\{\lambda_n\}_1^N, \lambda_{0,N}) < \delta$ where ρ_N is the metric on Λ^N obtained by restricting ρ_{Λ^N} (assuming such a restriction makes sense), $\lambda_{0,N}$ is the N-tuple whose components are each λ_0 , and $E_N = E_N(Q, F, \lambda_0)$.

Examples of Section II-B: Let us consider the examples of algorithmic encoders given in Section II-B. The successive approximation algorithm is a special case of the beta encoder for $\beta = 2$ and $\tau = 1$. As we mentioned before, there is no unique way to implement an algorithmic encoder using a given class of components. For example, given the set of rules set forth earlier, multiplication by 2 could conceivably be implemented as a replicator followed by a pair adder (though a circuit engineer would probably not approve of this attempt). It is not our goal here to analyze whether a given DAG model is realizable in analog hardware, but to find out whether it is robust given its set of parameters.

The first order $\Sigma\Delta$ quantizer is perhaps the encoder with the simplest DAG model; its only parametric component is the binary quantizer, characterized by $\tau = 1$. For the beta encoder it is straightforward to write down a DAG model that incorporates only two parametric components: a constant multiplier and a binary quantizer. This model is thus characterized by the vector parameter $\lambda = (\beta, \tau)$. The successive approximation encoder corresponds to the special case $\lambda_0 = (2, 1)$. If the constant multiplier is avoided via the use of a replicator and adder, as

described above, then this encoder would be characterized by $\tau = 1$, corresponding to the quantizer threshold.

These three models ($\Sigma\Delta$ quantizer, beta encoder, and successive approximation) have been analyzed in [4] and the following statements hold:

- 1. The successive approximation encoder is not robust for $\lambda_0 = (2, 1)$ (with respect to the Euclidean metric on $\Lambda = \mathbb{R}^2$). The implementation of successive approximation that avoids the constant multiplier as described above, and thus characterized by $\tau = 1$ is not robust with respect to τ .
- 2. The first order $\Sigma\Delta$ quantizer is strongly robust in approximation for the parameter value $\tau_0 = 1$ (and in fact for any other value for τ_0). However, $\mathcal{A}(E_N) = \Theta(N^{-1})$ for X = [0, 1].
- 3. The beta encoder is strongly robust in approximation for a range of values of τ_0 , when $\beta = \beta_0$ is fixed. Technically, this can be achieved by a metric which is the sum of the discrete metric on the first coordinate and the Euclidean metric on the second coordinate between any two vectors $\lambda = (\beta, \tau)$, and $\lambda_0 = (\beta_0, \tau_0)$. This way we ensure that the first coordinate remains constant on a small neighborhood of any parameter vector. Here $\mathcal{A}(E_N) = \Theta(\beta^{-N})$ for X = [0, 1]. This choice of the metric, however, is not necessarily realistic.
- 4. The beta encoder is not robust with respect to the Euclidean metric on the parameter vector space Λ = ℝ² in which both β and τ vary. In fact, this is the case even if we consider changes in β only: let E and Ẽ be the generators of beta encoders with parameters (β, τ) and (β + δ, τ), respectively. Then E and Ẽ do not have a common inverse for any δ ≠ 0. To see this, let {b_n}₁[∞] = E(x). Then a simple calculation shows

$$\left|\sum_{1}^{\infty} b_n ((\beta + \delta)^{-n} - \beta^{-n})\right| = \Omega\left(\frac{k}{2^{k+1}}\delta\right)$$

where $k = \min\{n : b_n \neq 0\} < \infty$ for any $x \neq 0$. Consequently, $\tilde{E}^{-1} \neq E^{-1}$.

This shows that to decode a beta-encoded bit-stream, one needs to know the value of β at least within the desired precision level. This problem was addressed in [8], where a method was proposed for embedding the value of β in the encoded bit-stream in such a way that one can recover an estimate for β (in the digital domain) with exponential precision. Beta encoders with the modifications of [8] are effectively robust in approximation (the inverse of the generator of the perturbed encoder; however, it can be precisely computed). Still, even with these modifications, the corresponding encoders are *not strongly robust* with respect to the parameter β .

5. The stable ΣΔ schemes of arbitrary order k that were designed by Daubechies and DeVore, [13], are strongly robust in approximation with respect to their parameter sets. Also, a wide family of second-order ΣΔ schemes, as discussed in [14], are strongly robust in approximation. On the other hand, the family of exponentially accurate one-bit ΣΔ schemes reported in [5] are not robust because each

scheme in this family employs a vector of constant multipliers which, when perturbed arbitrarily, result in bit sequences that provide no guarantee of even mere invertibility (using the original decoder). The only reconstruction accuracy guarantee is of Lipshitz type, i.e., the error of reconstruction is controlled by a constant times the parameter distortion.

Neither of these cases result in an algorithmic encoder with a DAG model that is robust in its full set of parameters *and* achieves exponential accuracy. To the best of our knowledge, our discussion in the next section provides the first example of an encoder that is (strongly) robust in approximation while simultaneously achieving exponential accuracy.

III. GOLDEN RATIO ENCODER

In this section, we introduce a Nyquist rate ADC, *thegolden ratio encoder* (GRE), that bypasses the robustness concerns mentioned above while still enjoying exponential accuracy in the bit-rate. In particular, GRE is an algorithmic encoder that is strongly robust in approximation with respect to its full set of parameters, and its accuracy is exponential. The DAG model and block diagram of the GRE are given in Figs. 2 and 4, respectively.

A. The Scheme

We start by describing the recursion underlying the GRE. To quantize a given real number $x \in X = [0, 2]$, we set $u_0 = x$ and $u_1 = 0$, and run the iteration process

$$u_{n+2} = u_{n+1} + u_n - b_n$$

$$b_n = Q(u_n, u_{n+1}).$$
 (22)

Here, $Q : \mathbb{R}^2 \mapsto \{0, 1\}$ is a quantizer to be specified later. Note that (22) describes a piecewise affine discrete dynamical system on \mathbb{R}^2 . More precisely, define

$$T_Q: \begin{bmatrix} u\\v \end{bmatrix} \mapsto \underbrace{\begin{bmatrix} 0 & 1\\1 & 1 \end{bmatrix}}_A \begin{bmatrix} u\\v \end{bmatrix} - Q(u,v) \begin{bmatrix} 0\\1 \end{bmatrix}.$$
(23)

Then we can rewrite (22) as

$$\begin{bmatrix} u_{n+1} \\ u_{n+2} \end{bmatrix} = T_Q \begin{bmatrix} [l]u_n \\ u_{n+1} \end{bmatrix}.$$
 (24)

Now, let X = [0, 2), $\mathcal{U} \subset \mathbb{R}^2$, and suppose Q is a quantizer on $X \times \mathcal{U}$. The formulation in (24) shows that GRE is an algorithmic encoder, $AE(Q, F_{GRE})$, where $F_{GRE}(x, \mathbf{u}) := A\mathbf{u} - Q(\mathbf{u})$ for $\mathbf{u} \in \mathcal{U}$. Next, we show that GRE is invertible by establishing that, if Q is chosen appropriately, the sequence $b = (b_n)$ obtained via (22) gives a beta representation of x with $\beta = \phi = (1 + \sqrt{5})/2$.

B. Approximation Error and Accuracy

Proposition 1: Let $x \in [0,2)$ and suppose b_n are generated via (22) with $u_0 = x$ and $u_1 = 0$. Then

$$x = \sum_{n=0}^{\infty} b_n \phi^{-n}$$

if and only if the state sequence $(u_n)_0^\infty$ is bounded. Here ϕ is the golden mean.

Proof: Note that

$$\sum_{n=0}^{N-1} b_n \phi^{-n} = \sum_{n=0}^{N-1} (u_n + u_{n+1} - u_{n+2}) \phi^{-n}$$

=
$$\sum_{n=2}^{N-1} u_n \phi^{-n} (1 + \phi - \phi^2) + u_1$$

+
$$u_N \phi^{-N+1} + u_0 + u_1 \phi^{-1}$$

-
$$u_N \phi^{-N+2} - u_{N+1} \phi^{-N+1}$$

=
$$x + \phi^{-N+1} ((1 - \phi)u_N - u_{N+1})$$

=
$$x - \phi^{-N} (u_N + \phi u_{N+1}).$$
 (25)

where the third equality follows from $1 + \phi - \phi^2 = 0$, and the last equality is obtained by setting $u_0 = x$ and $u_1 = 0$. Defining the *N*-term approximation error to be

$$e_N(x) := x - \sum_{n=0}^{N-1} b_n \phi^{-n} = \phi^{-N}(u_N + \phi u_{N+1})$$

it follows that

$$\lim_{N \to \infty} e_N(x) = 0$$

provided

$$\lim_{n \to \infty} u_n \phi^{-n} = 0.$$
 (26)

Clearly, (26) is satisfied if there is a constant C, independent of n, such that $|u_n| \leq C$, . Conversely, suppose (26) holds, and assume that (u_n) is unbounded. Let N be the smallest integer for which $|u_N| > C'\phi^3$ for some C' > 1. Without loss of generality, assume $u_N > 0$ (the argument below, with simple modifications, applies if $u_N < 0$). Then, using (22) repeatedly, one can show that

$$u_{N+k} > C'\phi^3 f_{k-1} - f_{k+2} + 1$$

where f_k is the kth Fibonacci number. Finally, using

$$f_k = \frac{\phi^k - (1-\phi)^k}{\sqrt{5}}$$

(which is known as Binet's formula, e.g., see [15]) we conclude that $u_{N+k} \ge C'' \phi^k$ for every positive integer k, showing that (26) does not hold if the sequence (u_n) is not bounded.

Note that the proof of Proposition 1 also shows that the N-term approximation error $e_N(x)$ decays exponentially in N if and only if the state sequence (u_n) , obtained when encoding x, remains bounded by a constant (which may depend on x). We will say that a GRE is *stable* on X if the constant C in Proposition 1 is independent of $x \in X$, i.e., if the state sequences u with $u_0 = x$ and $u_1 = 0$ are bounded by a constant uniformly in x. In this case, the following proposition holds.

Proposition 2: Let E^{GRE} be the generator of the GRE, described by (22). If the GRE is stable on X, it is exponentially accurate on X. In particular, $\mathcal{A}(E_N^{\text{GRE}}) = \Theta(\phi^{-N})$.

Next, we investigate quantizers Q that generate stable encoders.

C. Stability and Robustness With Imperfect Quantizers

To establish stability, we will show that for several choices of the quantizer Q, there exist bounded positively invariant sets R_Q such that $T_Q(R_Q) \subseteq R_Q$. We will frequently use the basic 1-bit quantizer

$$q_1(u) = \begin{cases} 0, & \text{if } u < 1\\ 1, & \text{if } u \ge 1. \end{cases}$$

Most practical quantizers are implemented using arithmetic operations and q_1 . One class that we will consider is given by

$$Q_{\alpha}(u,v) := q_1(u+\alpha v) = \begin{cases} 0, & \text{if } u + \alpha v < 1\\ 1, & \text{if } u + \alpha v \ge 1. \end{cases}$$
(27)

Note that in the DAG model of GRE, the circuit components that implement Q_{α} incorporate a parameter vector $\lambda = (\tau, \alpha) =$ $(1, \alpha)$. Here, τ is the threshold of the 1-bit basic quantizer, and α is the gain factor of the multiplier that maps v to αv . One of our main goals in this paper is to prove that GRE, with the implementation depicted in Fig. 4, is strongly robust in approximation with respect to its full set of parameters. That is, we shall allow the parameter values to change at each clock cycle (within some margin). Such changes in parameter τ can be incorporated to the recursion (22) by allowing the quantizer Q_{α} to be flaky. More precisely, for $\nu_1 \leq \nu_2$, let q^{ν_1,ν_2} be the flaky version of q_{τ} defined by

$$q^{\nu_1,\nu_2}(u) := \begin{cases} 0, & \text{if } u < \nu_1 \\ 1, & \text{if } u \ge \nu_2 \\ 0 \text{ or } 1, & \text{if } \nu_1 \le u < \nu_2. \end{cases}$$

We shall denote by $Q_{\alpha}^{\nu_1,\nu_2}$ the *flaky* version of Q_{α} , which is now

$$Q_{\alpha}^{\nu_1,\nu_2}(u,v) := q^{\nu_1,\nu_2}(u+\alpha v).$$

Note that (22), implemented with $Q = Q_{\alpha}^{\nu_1,\nu_2}$, does not generate an algorithmic encoder. At each clock cycle, the action of $Q_{\alpha}^{\nu_1,\nu_2}$ is identical to the action of $Q_{\alpha}^{\tau_n,\tau_n}(u,v) := q_{\tau_n}(u+\alpha v)$ for some $\tau_n \in [\nu_1,\nu_2)$. In this case, using the notation introduced before, (22) generates AE $(F_{\text{GRE}}^{\tau_n}, Q_{\alpha}^{\tau_n,\tau_n})$. We will refer to this encoder family as *GRE with flaky quantizer*.

A Stable GRE With No Multipliers—The Case $\alpha = 1$: We now set $\alpha = 1$ in (27) and show that the GRE implemented with Q_1 is stable, and thus generates an encoder family with exponential accuracy (by Proposition 2). Note that in this case, the recursion relation (22) does not employ any multipliers (with gains different from unity). In other words, the associated DAG model does not contain any "constant multiplier" component.

Proposition 3: Consider T_{Q_1} , defined as in (23). Then $R_{Q_1} := [0,1]^2$ satisfies

$$T_{Q_1}(R_{Q_1}) = R_{Q_1}.$$

Proof: By induction. It is easier to see this on the equivalent recursion (22). Suppose $(u_n, u_{n+1}) \in R_{Q_1}$, i.e., u_n and u_{n+1} are in [0, 1]. Then $u_{n+2} = u_n + u_{n+1} - q_1(u_n + u_{n+1})$ is in [0, 1], which concludes the proof.

It follows from the above proposition that the GRE implemented with Q_1 is stable whenever the initial state $(x,0) \in R_{Q_1}$, i.e., $x \in [0, 1]$. In fact, one can make a stronger statement

because a longer chunk of the positive real axis is in the basin of attraction of the map T_{Q_1} .

Proposition 4: The GRE implemented with Q_1 is stable on $[0, 1 + \phi)$, where ϕ is the golden mean. More precisely, for any $x \in [0, 1 + \phi)$, there exists a positive integer N_x such that $u_n \in [0, 1]$ for all $n \ge N_x$.

Corollary 5: Let $x \in [0, 1 + \phi)$, set $u_0 = x$, $u_1 = 0$, and generate the bit sequence (b_n) by running the recursion (22) with $Q = Q_1$. Then, for $N \ge N_x$

$$\left| x - \sum_{n=0}^{N-1} b_n \phi^{-n} \right| \le \phi^{-N+2}.$$

One can choose N_x uniformly in x in any closed subset of $[0, 1+\phi)$. In particular, $N_x = 0$ for all $x \in [0, 1]$.

Remarks:

1. The proofs of Proposition 4 and Corollary 5 follow trivially from Proposition 3 when $x \in [0, 1]$. It is also easy to see that $N_x = 1$ for $x \in (1, 2]$, i.e., after one iteration the state variables u_1 and u_2 are both in [0, 1]. Furthermore, it can be shown that

$$0 < x < 1 + \frac{f_{N+2}}{f_{N+1}} - \frac{1}{f_{N+1}} \Rightarrow N_x \le N$$

where f_n denotes the *n*th Fibonacci number. We do not include the proof of this last statement here, as the argument is somewhat long, and the result is not crucial from the viewpoint of this paper.

2. In this case, i.e., when $\alpha = 1$, the encoder is *not robust* with respect to quantizer imperfections. More precisely, if we replace Q_1 with $Q_1^{\nu_1,\nu_2}$, with $\nu_1,\nu_2 \in (1-\delta,1+\delta)$, then $|u_n|$ can grow regardless of how small $\delta > 0$ is. This is a result of the mixing properties of the piecewise affine map associated with GRE. In particular, one can show that $[0,1] \times \{0\} \subset \bigcup_n S_n$, where $S_n \subset [0,1]^2$ is the set of points whose nth forward image is outside the unit square. Fig. 5 shows the fraction of 10,000 randomly chosen x-values for which $|u_N| > 1$ as a function of N. In fact, suppose $u_0 = x$ with $x \in [0, 1]$ and $u_1 = 0$. Then, the probability that u_N is outside of [0, 1] is $O(N\delta^2 + \phi^{-N})$, which is superior to the case with PCM where the corresponding probability scales like $N\delta$. This observation suggests that "GRE with no multipliers", with its simply-implementable nature, could still be useful in applications where high fidelity is not required. We shall discuss this in more detail elsewhere.

Other Values of α —Stable and Robust GRE: In the previous subsection, we saw that GRE, implemented with Q_{α} , $\alpha = 1$, is stable on $[0, 1 + \phi)$, and thus enjoys exponential accuracy; unfortunately, the resulting algorithmic encoder is not robust. In this subsection, we show that there is a wide parameter range for ν_1, ν_2 and α for which the map T_Q with $Q = Q_{\alpha}^{\nu_1,\nu_2}$ has positively invariant sets R that do not depend on the particular values of ν_i and α . Using such a result, we then conclude that, with the appropriate choice of parameters, the associated GRE is strongly robust in approximation with respect to τ , the quantizer threshold, and α , the multiplier needed to implement Q_{α} . We also show that the invariant sets R can be constructed to have the additional property that for a small value of $\mu > 0$ one

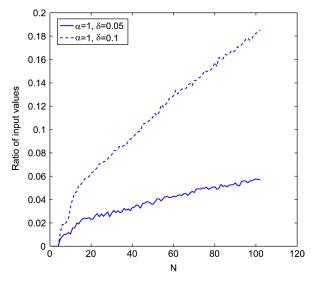


Fig. 5. We choose 10,000 values for x, uniformly distributed in [0, 1] and run the recursion (22) with $Q = Q_1^{\nu_1,\nu_2}$ with $\nu_i \in (1 - \delta, 1 + \delta)$. The graphs show the ratio of the input values for which $|u_N| > 1$ versus N for $\delta = 0.05$ (solid) and $\delta = 0.1$ (dashed).

has $T_Q(R) + B_\mu(0) \subset R$, where $B_\mu(0)$ denotes the open ball around 0 with radius μ . In this case, R depends on μ . Consequently, even if the image of any state (u, v) is perturbed within a radius of μ , it still remains within R. Hence, we also achieve stability under small additive noise or arithmetic errors.

Lemma 6: Let $0 \le \mu \le (2\phi^2\sqrt{\phi+2})^{-1} \approx 0.1004$. There is a set $R = R(\mu)$, explicitly given in (29), and a wide range for parameters ν_1, ν_2 , and α such that $T_{Q_{\alpha}^{\nu_1,\nu_2}}(R) \subseteq R + B_{\mu}(0)$.

Proof: Our proof is constructive. In particular, for a given μ , we obtain a parametrization for R, which turns out to be a rectangular set. The corresponding ranges for ν_1 , ν_2 , and α are also obtained implicitly below. We will give explicit ranges for these parameters later in the text.

Our construction of the set R, which only depends on μ , is best explained with a figure. Consider the two rectangles $A_1B_1C_1D_1$ and $A_2B_2C_2D_2$ in Fig. 6. These rectangles are designed to be such that their respective images under the linear map T_1 , and the affine map T_2 , defined by

$$T_{1}: \begin{bmatrix} u \\ v \end{bmatrix} \mapsto \begin{bmatrix} 0 & 1 \\ 1 & 1 \end{bmatrix}, \text{ and}$$
$$T_{2}: \begin{bmatrix} u \\ v \end{bmatrix} \mapsto \begin{bmatrix} 0 & 1 \\ 1 & 1 \end{bmatrix} \begin{bmatrix} u \\ v \end{bmatrix} - \begin{bmatrix} 0 \\ 1 \end{bmatrix}$$
(28)

are the same, i.e., $T_1(A_1B_1C_1D_1) = ABCD = T_2(A_2B_2C_2D_2).$

The rectangle ABCD is such that its μ -neighborhood is contained within the union of $A_1B_1C_1D_1$ and $A_2B_2C_2D_2$. This guards against additive noise. The fact that the rectangles $A_1B_1C_1D_1$ and $A_2B_2C_2D_2$ overlap (the shaded region) allows for the use of a flaky quantizer. Call this region F. As long as the region in which the quantizer operates in the flaky mode is a subset of F, and $T_Q = T_1$ on $A_1B_1C_1D_1 \setminus F$ and $T_Q = T_2$ on $A_2B_2C_2D_2 \setminus F$, it follows that $T_Q(A_1B_1C_1D_1 \cup A_2B_2C_2D_2) \subset ABCD$. It is then most convenient to choose $R = R(\mu) = A_1^{\#}B_2C_2^{\#}D_1$ and we clearly have $T_Q(R) + B_{\mu}(0) \subset R$. Note that if $Q = Q_{\alpha}^{\nu_1,\nu_2}$, any choice ν_1, ν_2 , and α for which the graph of $v = -\frac{1}{\alpha}u + \frac{\nu}{\alpha}$

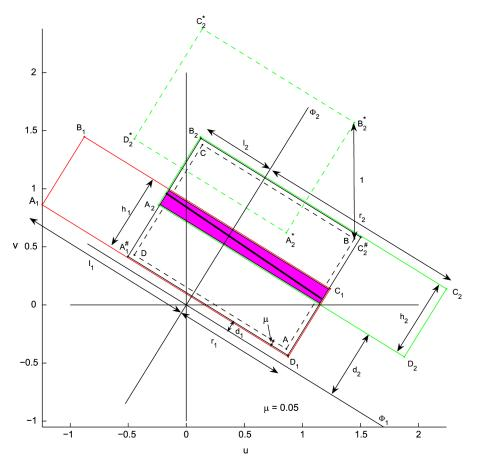


Fig. 6. Positively invariant set and the demonstration of its robustness with respect to additive noise and imperfect quantization.

remains inside the shaded region F for $\nu_1 \leq \nu \leq \nu_2$ will ensure $T_Q(R) \subseteq R + B_\mu(0)$.

Next, we check the existence of at least one solution to this setup. This can be done easily in terms the parameters defined in the figure. First note that the linear map T_1 has the eigenvalues $-1/\phi$ and ϕ with corresponding (normalized) eigenvectors $\Phi_1 = \frac{1}{\sqrt{\phi+2}}(\phi, -1)$ and $\Phi_2 = \frac{1}{\sqrt{\phi+2}}(1, \phi)$. Hence, T_1 acts as an expansion by a factor of ϕ along Φ_2 , and reflection followed by contraction by a factor of ϕ along Φ_1 . T_2 is the same as T_1 followed by a vertical translation of -1. It follows after some straightforward algebraic calculations that the mapping relations described above imply

$$r_{1} = \frac{\phi}{\sqrt{\phi + 2}} + \phi^{2}\mu$$

$$l_{1} = \frac{\phi^{2}}{\sqrt{\phi + 2}} + \phi^{2}\mu$$

$$r_{2} = \frac{2\phi}{\sqrt{\phi + 2}} + \phi^{2}\mu$$

$$l_{2} = \frac{1}{\sqrt{\phi + 2}} + \phi^{2}\mu$$

$$h_{1} = h_{2} = \frac{\phi}{\sqrt{\phi + 2}} - 2\phi\mu$$

$$d_{1} = \phi\mu$$

$$d_{2} = \frac{1}{\sqrt{\phi + 2}} + \phi\mu.$$

Consequently, the positively invariant set R is the set of all points inside the rectangle $A_1^{\#}B_2C_2^{\#}D_1$ where

$$A_{1}^{\#} = -l_{2}\Phi_{1} + d_{1}\Phi_{2}$$

$$B_{2} = -l_{2}\Phi_{1} + (d_{2} + h_{2})\Phi_{2}$$

$$C_{2}^{\#} = r_{1}\Phi_{1} + (d_{2} + h_{2})\Phi_{2}$$

$$D_{1} = r_{1}\Phi_{1} + d_{1}\Phi_{2}.$$
(29)

Note that R depends only on μ . Moreover, the existence of the overlapping region F is equivalent to the condition $d_1+h_1 > d_2$ which turns out to be equivalent to

$$\mu < \frac{1}{2\phi^2\sqrt{\phi+2}} \approx 0.1004.$$

Flaky Quantizers, Linear Thresholds: Next, we consider the case $Q = Q_{\alpha}^{\nu_1,\nu_2}$ and specify ranges for ν_1, ν_2 , and α such that $T_Q(R(\mu)) \subseteq R(\mu) + B_{\mu}(0)$.

Proposition 7: Let
$$0 < \mu < \frac{1}{2\phi^2\sqrt{\phi+2}}$$
 and α such that

$$\alpha_{\min}(\mu) := 1 + 2\mu\phi\sqrt{\phi + 2} \le \alpha \\ \le 3 - \frac{10\mu\phi\sqrt{\phi + 2}}{1 + 4\mu\sqrt{\phi + 2}} =: \alpha_{\max}(\mu)$$
(30)

be fixed. Define (31) and (32), shown at the bottom of the next page. If $\nu_{\min}(\alpha, \mu_0) \leq \nu_1 \leq \nu_2 \leq \nu_{\max}(\alpha, \mu_0)$, then $T_{Q_{\alpha}^{\nu_1,\nu_2}}(R(\mu)) \subseteq R(\mu) + B_{\mu}(0)$ for every $\mu \in [0, \mu_0]$.

Remarks:

- 1. The dark line segment depicted in Fig. 6 within the overlapping region F, refers to a hypothetical quantizer threshold that is allowed to vary within F. Proposition 7 essentially determines the vertical axis intercepts of lines with a given slope, $-1/\alpha$, the corresponding segments of which remain in the overlapping region F. The proof is straightforward but tedious, and will be omitted.
- 2. In Fig. 7, we show $\nu_{\min}(\alpha, \mu)$ and $\nu_{\max}(\alpha, \mu)$ for $\mu = 0, 0.01, 0.03$. Note that ν_{\min} and ν_{\max} are both increasing in α . Moreover, for α in the range shown in (30), we have $\nu_{\min}(\alpha, \mu) \leq \nu_{\max}(\alpha, \mu)$ with $\nu_{\max}(\alpha, \mu) = \nu_{\min}(\alpha, \mu)$ at the two endpoints, $\alpha_{\min}(\mu)$ and $\alpha_{\min}(\mu)$. Hence, ν_{\min} and ν_{\max} enclose a bounded region, say $G(\mu)$. If $\{\alpha\} \times [\nu_1, \nu_2]$ is in $G(\mu)$, then $T_Q(R(\mu)) \subseteq R(\mu) + B_\mu(0)$ for $Q = Q_{\alpha}^{\nu_1, \nu_2}$.
- 3. For any $\alpha_L \in (\alpha_{\min}(\mu), \alpha_{\max}(\mu))$, note that ν_{\min} is invertible at α_L and set

$$\alpha_U^* := \nu_{\min}^{-1}(\nu_{\max}(\alpha_L))$$

Then, for any $\alpha_U \in (\alpha_L, \alpha_U^*)$, we have

$$(\alpha_L, \alpha_U) \times (\nu_1, \nu_2) \in G(\mu)$$

provided

$$\nu_L := \nu_{\min}(\alpha_U) \le \nu_1 < \nu_2 \le \nu_{\max}(\alpha_L) =: \nu_U.$$

Note also that for any $(\alpha_1, \alpha_2) \subset (\alpha_L, \alpha_U^*)$, we have $\nu_{\min}(\alpha_2) < \nu_{\max}(\alpha_1)$. Thus

$$(\alpha_1, \alpha_2) \times (\nu_1, \nu_2) \subset G(\mu)$$

if $\nu_{\min}(\alpha_2) \leq \nu_1 < \nu_2 \leq \nu_{\max}(\alpha_1)$. Consequently, we observe that

$$T_{Q_{\alpha}^{\nu_1,\nu_2}}(R(\mu)) \subseteq R(\mu) + B(\mu)$$

for any $\alpha \in (\alpha_1, \alpha_2)$ and $[\nu_1, \nu_2] \subset [\nu_{\min}(\alpha_2), \nu_{\max}(\alpha_1)]$.

4. We can also determine the allowed range for α , given the range for ν_1 , ν_2 , by reversing the argument above. The extreme values of ν_{\min} and ν_{\max} are

$$\nu_{\min}(\alpha_{\min}) = 1 + \mu \phi \sqrt{\phi + 2} \tag{33}$$

$$\nu_{\min}(\alpha_{\max}) = \frac{6\phi + 2 + 3\mu(4\phi + 3)\sqrt{\phi} + 2}{(\phi + 4\mu\phi^2\sqrt{\phi + 2})(\phi + 2)}.$$
 (34)

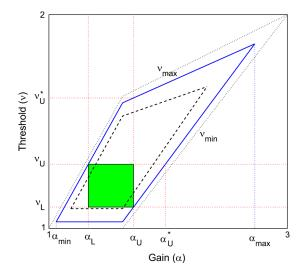


Fig. 7. We plot $\nu_{\min}(\alpha, \mu)$ and $\nu_{\min}(\alpha, \mu)$ with $\mu = 0.03$ (dashed), $\mu = 0.01$ (solid), and $\mu = 0$ (dotted). If $\{\alpha\} \times [\nu_1, \nu_2]$ remains in the shaded region, then $T_{Q_{\mu_1}^{\nu_1}, \nu_2}(R(\mu)) \subseteq R(\mu) + B_{\mu}(0)$ for $\mu = 0.01$.

For any ν_L in the open interval between these extreme values, set

$$\nu_U^* := \nu_{\max}(\nu_{\min}^{-1}(\nu_L)).$$

Then, for any $\nu_U \in (\nu_L, \nu_U^*)$, $(\alpha_L, \alpha_U) \times (\nu_L, \nu_U)$ is in the allowed region $G(\mu)$ where

$$\alpha_L := \nu_{\max}^{-1}(\nu_U) \tag{35}$$

$$\alpha_U := \nu_{\min}^{-1}(\nu_L). \tag{36}$$

This is shown in Fig. 7. Consequently, we observe that GRE implemented with $Q = Q_{\alpha}^{\nu_1,\nu_2}$ remains stable for any ν_1, ν_2 and α provided $[\nu_1, \nu_2] \subset (\nu_L, \nu_U)$ and $\alpha \in (\alpha_L, \alpha_U)$.

5. For the case $\mu = 0$, the expressions above simplify significantly. In (30), $\alpha_{\min}(0) = 1$ and $\alpha_{\max}(0) = 3$. Consequently, the extreme values ν_{\min} and ν_{\max} are 1 and 2, respectively. One can repeat the calculations above to derive the allowed ranges for the parameters to vary. Observe that $\mu = 0$ gives the widest range for the parameters. This can be seen in Fig. 7.

We now go back to the GRE and state the implications of the results obtained in this subsection. The recursion relations (22)

$$\nu_{\min}(\alpha,\mu) := \begin{cases} 1 + \mu\phi\sqrt{\phi+2}, & \alpha \le \phi\\ \alpha \left(\frac{\phi+1}{\phi+2} + \frac{2\mu\phi^2}{\sqrt{\phi+2}}\right) + \left(\frac{1-\phi}{\phi+2} - \frac{\mu\phi^2}{\sqrt{\phi+2}}\right), & \alpha > \phi \end{cases}$$
(31)

$$\nu_{\max}(\alpha,\mu) := \begin{cases} \alpha - \mu\phi\sqrt{\phi} + 2, & \alpha \le \phi \\ \alpha \left(\frac{1}{\phi+2} - \frac{2\mu\phi^2}{\sqrt{\phi+2}}\right) + \left(\frac{1+2\phi}{\phi+2} + \frac{\mu\phi^2}{\sqrt{\phi+2}}\right), & \alpha > \phi \end{cases}$$
(32)

that define GRE assume perfect arithmetic. We modify (22) to allow arithmetic imperfections, e.g., additive noise, as follows:

$$u_{n+2} = u_{n+1} + u_n - b_n + \epsilon_n$$

$$b_n = Q(u_n, u_{n+1})$$
(37)

and conclude this section with the following stability theorem.

Theorem 8: Let $\mu \in [0, \frac{1}{2\phi^2\sqrt{\phi+2}})$, $\alpha_{\min}(\mu)$ and $\alpha_{\max}(\mu)$ as in (30). For every $\alpha \in (\alpha_{\min}(\mu), \alpha_{\max}(\mu))$, there exists ν_1 , ν_2 , and $\eta > 0$ such that the encoder described by (37) with $Q = Q_{\alpha'}^{\nu_1,\nu_2}$ is stable provided $|\alpha' - \alpha| < \eta$ and $|\epsilon_n| < \mu$.

Proof: This immediately follows from our remarks above. In particular, given α , choose $\alpha_L < \alpha$ such that the corresponding $\alpha_U^* = \nu_{\min}^{-1}(\nu_{\max}(\alpha_L)) > \alpha$. By monotonicity of both ν_{\min} and ν_{\max} , any $\alpha_L \in (\nu_{\max}^{-1}(\nu_{\min}(\alpha)), \alpha)$ will do. Next, choose some $\alpha_U \in (\alpha, \alpha_U^*)$, and set $\eta := \min\{\alpha - \alpha_L, \alpha_U - \alpha\}$. The statement of the theorem now holds with $\nu_1 = \nu_{\min}(\alpha_U)$ and $\nu_2 = \nu_{\max}(\alpha_L)$.

When $\mu = 0$, i.e., when we assume the recursion relations (22) are implemented without an additive error, Theorem 8 implies that GRE is strongly robust in approximation with respect to the parameter α , ν_1 , and ν_2 . More precisely, the following corollary holds.

Corollary 9: Let $x \in [0, 1]$, and $\alpha \in (1, 3)$. There exist $\eta > 0$, and ν_1, ν_2 such that b_n , generated via (22) with $u_0 = x, u_1 = 0$, and $Q = Q_{\alpha'}^{\nu_1,\nu_2}$, approximate x exponentially accurately whenever $|\alpha' - \alpha| < \eta$. In particular, the N-term approximation error $e_N(x)$ satisfies

$$e_N(x) = x - \sum_{n=0}^{N-1} b_n \phi^{-n} \le C \phi^{-N}$$

where $C = 1 + \phi$.

l

Proof: The claim follows from Proposition 1 and Theorem 8: Given α , set $\mu = 0$, and choose ν_1, ν_2 , and η as in Theorem 8. As the set R(0) contains $[0,1] \times \{0\}$, such a choice ensures that the corresponding GRE is stable on [0,1]. Using Proposition 1, we conclude that $e_N(x) \leq \phi^{-N}(u_N + \phi u_{N+1})$. Finally, as $(u_N, u_{N+1}) \in R(0)$,

$$u_N + \phi u_{N+1} \le \max_{(u,v) \in R(0)} u + \phi v = 1 + \phi.$$

D. Effect of Additive Noise and Arithmetic Errors on Reconstruction Error

Corollary 9 shows that the GRE is robust with respect to quantizer imperfections under the assumption that the recursion relations given by (22) are strictly satisfied. That is, we have quite a bit of freedom in choosing the quantizer Q, assuming the arithmetic, i.e., addition, can be done error-free. We now investigate the effect of arithmetic errors on the reconstruction error. To this end, we model such imperfections as additive noise and, as before, replace (22) with (37), where ϵ_n denotes the additive noise. While Theorem 8 shows that the encoder is stable under small additive errors, the reconstruction error is not guaranteed to become arbitrarily small with increasing number of bits. This is

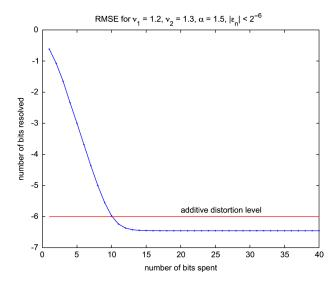


Fig. 8. Demonstration of the fact that reconstruction error saturates at the noise level. Here the parameters are $\nu_1 = 1.2$, $\nu_2 = 1.3$, $\alpha = 1.5$, and $|\epsilon_n| < 2^{-6}$.

observed in Fig. 8 where the system is stable for the given imperfection parameters and noise level; however, the reconstruction error is never better than the noise level.

Note that for stable systems, we unavoidably have

$$\sum_{n=0}^{N-1} b_n \phi^{-n} = x + \sum_{n=0}^{N-1} \epsilon_n \phi^{-n} + O(\phi^{-N})$$
(38)

where the "noise term" in (38) does not vanish as N tends to infinity. To see this, define $\varepsilon_N := \sum_{n=0}^{N-1} \epsilon_n \phi^{-n}$. If we assume ϵ_n to be i.i.d. with mean 0 and variance σ^2 , then we have

$$\operatorname{Var}(\varepsilon_N) = \frac{1 - \phi^{-2N}}{1 - \phi^{-2}} \sigma^2 \to \phi \sigma^2 \text{ as } N \to \infty.$$

Hence, we can conclude from this the x-independent result

$$\mathbf{E} \left| x - \sum_{n=0}^{\infty} b_n \phi^{-n} \right|^2 = \phi \sigma^2.$$

In Fig. 8, we incorporated uniform noise in the range $[-2^{-6}, 2^{-6}]$. This would yield $\phi\sigma^2 = 2^{-12}\phi/3 \approx 2^{-13}$, hence the saturation of the root-mean-square-error (RMSE) at $2^{-6.5}$. Note, however, that the figure was created with an average over 10,000 randomly chosen x values. Although independent experiments were not run for the same values of x, the x-independence of the above formula enables us to predict the outcome almost exactly.

In general, if ρ is the probability density function for each ϵ_n , then ε_N will converge to a random variable the probability density function of which has Fourier transform given by the convergent infinite product

$$\prod_{n=0}^{\infty} \hat{\rho}(\phi^{-n}\xi).$$

E. Bias Removal for the Decoder

Due to the nature of any 'cautious' beta-encoder, the standard N-bit decoder for the GRE yields approximations that are

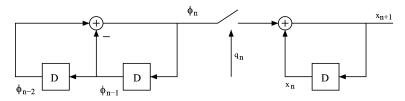


Fig. 9. Efficient digital implementation of the requantization step for the Golden Ratio Encoder.

biased, i.e., the error $e_N(x)$ has a nonzero mean. This is readily seen by the error formula

$$e_N(x) = \phi^{-N}(u_N + \phi u_{N+1})$$

which implies that $e_N(x) > 0$ for all x and N. Note that all points (u, v) in the invariant rectangle R_Q satisfy $u + \phi v > 0$.

This suggests adding a constant (x-independent) term ξ_N to the standard N-bit decoding expression to minimize $||e_N||$. Various choices are possible for the norm. For the ∞ -norm, ξ_N should be chosen to be average value of the minimum and the maximum values of $e_N(x)$. For the 1-norm, ξ_N should be the median value and for the 2-norm, ξ_N should be the mean value of $e_N(x)$. Since we are interested in the 2-norm, we will choose ξ_N via

$$\xi_N = \phi^{-N} \frac{1}{|I|} \int_I (u_N(x) + \phi u_{N+1}(x)) \, dx$$

where I is the range of x values and we have assumed uniform distribution of x values.

This integral is in general difficult to compute explicitly due to the lack of a simple formula for $u_N(x)$. One heuristic that is motivated by the mixing properties of the map T_Q is to replace the average value $|I|^{-1} \int_I u_N(x) dx$ by $\int_{\Gamma} u du dv$. If the set of initial conditions $\{(x, 0) : x \in I\}$ did not have zero 2-D Lebesgue measure, this heuristic could be turned into a rigorous result as well.

However, there is a special case in which the bias can be computed explicitly. This is the case $\alpha = 1$ and $\nu_1 = \nu_2 = 1$. Then the invariant set is $[0, 1)^2$ and

$$\begin{bmatrix} u_N(x) \\ u_{N+1}(x) \end{bmatrix} = \left\langle \begin{bmatrix} 0 & 1 \\ 1 & 1 \end{bmatrix}^N \begin{bmatrix} x \\ 0 \end{bmatrix} \right\rangle$$

where $\langle \cdot \rangle$ denotes the coordinate-wise fractional part operator on any real vector. Since $\int_0^1 \langle kx \rangle dx = 1/2$ for all nonzero integers k, it follows that $\int_0^1 u_N(x) dx = 1/2$ for all N. Hence, setting I = [0, 1], we find

$$\xi_N = \phi^{-N} \frac{1+\phi}{2} = \frac{1}{2} \phi^{-N+2}.$$

It is also possible to compute the integral $\int_{\Gamma} u \, du dv$ explicitly when $\alpha = \phi$ and $\nu_1 = \nu_2 = \nu$ for some $\nu = [1, \phi]$. In this case, it can be shown that the invariant set Γ is the union of at most 3 rectangles whose axes are parallel to Φ_1 and Φ_2 . We omit the details.

F. Circuit Implementation: Requantization

As we mentioned briefly in the introduction, A/D converters (other than PCM) typically incorporate a requantization stage after which the more conventional binary (base-2) representations are generated. This operation is close to a decoding operation, except it can be done entirely in digital logic (i.e., perfect arithmetic) using the bitstreams generated by the specific algorithm of the converter. In principle sophisticated digital circuits could also be employed.

In the case of the Golden Ratio Encoder, it turns out that a fairly simple requantization algorithm exists that incorporates a digital arithmetic unit and a minimum amount of memory that can be hardwired. The algorithm is based on recursively computing the base-2 representations of powers of the golden ratio. In Fig. 9, ϕ_n denotes the *B*-bit base-2 representation of ϕ^{-n} . Mimicking the relation $\phi^{-n} = \phi^{-n+2} - \phi^{-n+1}$, the digital circuit recursively sets

$$\phi_n = \phi_{n-2} - \phi_{n-1}, \quad n = 2, 3, \dots, N-1$$

which then gets multiplied by q_n and added to x_n , where

$$x_n = \sum_{k=0}^{n-1} q_k \phi^{-k}, \quad n = 1, 2, \dots, N.$$

The circuit needs to be set up so that ϕ_1 is the expansion of ϕ^{-1} in base 2, accurate up to at least *B* bits, in addition to the initial conditions $\phi_0 = 1$ and $x_0 = 0$. To minimize round-off errors, *B* could be taken to be a large number (much larger than $\log N / \log \phi$, which determines the output resolution).

IV. HIGHER-ORDER SCHEMES: TRIBONACCI AND POLYNACCI ENCODERS

What made the Golden Ratio Encoder (or the "Fibonacci" Encoder) interesting was the fact that a beta-expansion for $1 < \beta < 2$ was attained via a difference equation with ± 1 coefficients, thereby removing the necessity to have a perfect constant multiplier. (Recall that multipliers were still employed for the quantization operation, but they no longer needed to be precise.)

This principle can be further exploited by considering more general difference equations of this same type. An immediate class of such equations are suggested by the recursion

$$P_{n+L} = P_{n+L-1} + \dots + P_n$$

where L > 1 is some integer. For L = 2, one gets the Fibonacci sequence if the initial condition is given by $P_0 = 0$, $P_1 = 1$. For L = 3, one gets the Tribonacci sequence when $P_0 = P_1 = 0$, $P_2 = 1$. The general case yields the Polynacci sequence.

For bit encoding of real numbers, one then sets up the iteration

$$u_{n+L} = u_{n+L-1} + \dots + u_n - b_n$$

$$b_n = Q(u_n, \dots, u_{n+L-1})$$
(39)

with the initial conditions $u_0 = x$, $u_1 = \cdots = u_{L-1} = 0$. In *L*-dimensions, the iteration can be rewritten as

$$\begin{bmatrix} u_{n+1} \\ u_{n+2} \\ \vdots \\ u_{n+L-1} \\ u_{n+L} \end{bmatrix} = \begin{bmatrix} 0 & 1 & 0 & \cdots & 0 \\ 0 & 0 & 1 & \cdots & 0 \\ \vdots & \vdots & \ddots & \ddots & \vdots \\ 0 & 0 & \cdots & 0 & 1 \\ 1 & 1 & \cdots & 1 & 1 \end{bmatrix} \begin{bmatrix} u_n \\ u_{n+1} \\ \vdots \\ u_{n+L-2} \\ u_{n+L-1} \end{bmatrix} - b_n \begin{bmatrix} 0 \\ 0 \\ \vdots \\ 0 \\ 1 \end{bmatrix}. (40)$$

It can be shown that the characteristic equation

$$s^{L} - (s^{L-1} + \dots + 1) = 0$$

has its largest root β_L in the interval (1, 2) and all remaining roots inside the unit circle (hence, β_L is a Pisot number). Moreover as $L \to \infty$, one has $\beta_L \to 2$ monotonically.

One is then left with the construction of quantization rules $Q = Q_L$ that yield bounded sequences (u_n) . While this is a slightly more difficult task to achieve, it is nevertheless possible to find such quantization rules. The details will be given in a separate manuscript.

The final outcome of this generalization is the accuracy estimate

$$\left|x - \sum_{n=0}^{N-1} b_n \beta_L^{-n}\right| = O(\beta_L^{-N})$$

whose rate becomes asymptotically optimal as $L \to \infty$.

ACKNOWLEDGMENT

The authors would like to thank F. Krahmer, R. Ward, P. Vautour, and M. Yedlin for various conversations and comments that have helped initiate and improve this paper. This work was initiated during a BIRS Workshop and finalized during an AIM Workshop. The authors would also like to thank the Banff International Research Station and the American Institute of Mathematics.

REFERENCES

- [1] J. Candy and G. Temes, Oversampling Delta-Sigma Data Converters: Theory, Design and Simulation. New York: IEEE, 1992.
- [2] R. Schreier and G. Temes, Understanding Delta-Sigma Data Converters. New York: Wiley, 2004.
- [3] H. Inose and Y. Yasuda, "A unity bit coding method by negative feedback," Proc. IEEE, vol. 51, pp. 1524–1535, 1963.
- [4] I. Daubechies, R. DeVore, C. Güntürk, and V. Vaishampayan, "A/D conversion with imperfect quantizers," *IEEE Trans. Inf. Theory*, vol. 52, pp. 874–885, Mar. 2006.
- [5] C. Güntürk, "One-bit sigma-delta quantization with exponential accuracy," *Commun. Pure Appl. Math.*, vol. 56, no. 11, pp. 1608–1630, 2003.
- [6] C. Güntürk, J. Lagarias, and V. Vaishampayan, "On the robustness of single-loop sigma-delta modulation," *IEEE Trans. Inf. Theory*, vol. 47, pp. 1735–1744, 2001.
- [7] K. Dajani and C. Kraaikamp, "From greedy to lazy expansions and their driving dynamics," *Expos. Math.*, vol. 20, no. 4, pp. 315–327, 2002.
- [8] I. Daubechies and Ö. Yılmaz, "Robust and practical analog-to-digital conversion with exponential precision," *IEEE Trans. Inf. Theory*, vol. 52, Aug. 2006.
- [9] A. Karanicolas, H. Lee, and K. Barcrania, "A 15-b 1-Msample/s digitally self-calibrated pipeline ADC," *IEEE J. Solid-State Circuits*, vol. 28, pp. 1207–1215, 1993.

- [10] W. Parry, "On the β -expansions of real numbers," Acta Math. Hungarica, vol. 11, no. 3, pp. 401–416, 1960.
- [11] N. Sidorov, "Almost every number has a continuum of β-expansions," Amer. Math. Monthly, vol. 110, no. 9, pp. 838–842, 2003.
- [12] A. N. Kolmogorov and V. M. Tihomirov, "ε-entropy and ε-capacity of sets in functional space," *Amer. Math. Soc. Transl.*, vol. 17, no. 2, pp. 277–364, 1961.
- [13] I. Daubechies and R. DeVore, "Reconstructing a bandlimited function from very coarsely quantized data: A family of stable sigma-delta modulators of arbitrary order," *Ann. Math.*, vol. 158, no. 2, pp. 679–710, 2003.
- [14] Ö. Yılmaz, "Stability analysis for several second-order sigma-delta methods of coarse quantization of bandlimited functions," *Construct. Approx.*, vol. 18, no. 4, pp. 599–623, 2002.
- [15] N. Vorobiev, Fibonacci Numbers. Birkhäuser: New York, 2003.

Ingrid Daubechies (M'89–SM'97–F'99) received the B.S. and Ph.D. degrees (in 1975 and 1980) from the Free University in Brussels, Belgium.

She held a research position at the Free University until 1987. From 1987 to 1994, he was a member of the technical staff at AT&T Bell Laboratories, during which time she took leaves to spend six months (in 1990) at the University of Michigan and two years (1991–1993) at Rutgers University. She is now at the Mathematics Department and the Program in Applied and Computational Mathematics at Princeton University. Her research interests focus on the mathematical aspects of time-frequency analysis, in particular wavelets, as well as applications.

Dr. Daubechies was elected to be a member of the National Academy of Sciences and a Fellow of the Institute of Electrical and Electronics Engineers in 1998. The American Mathematical Society awarded her a Leroy P. Steele prize for exposition in 1994 for her book *Ten Lectures on Wavelets*, as well as the 1997 Ruth Lyttle Satter Prize. From 1992 to 1997, she was a fellow of the John D. and Catherine T. MacArthur Foundation. She is a member of the American Academy of Arts and Sciences, the American Mathematical Society, the Mathematical Association of America, and the Society for Industrial and Applied Mathematics.

C. Sinan Güntürk received the B.Sc. degrees in mathematics and electrical engineering from Bogaziçi University, Turkey, in 1996, and the Ph.D. degree in applied and computational mathematics from Princeton University, Princeton, NJ, in 2000.

He is currently an Associate Professor of mathematics at the Courant Institute of Mathematical Sciences, New York University. His research is in harmonic analysis, information theory, and signal processing.

Dr. Güntürk was a co-recipient of the Seventh Monroe H. Martin Prize in applied mathematics (2005).

Yang Wang received the Ph.D. degree in mathematics in 1990 from Harvard University, Cambridge, U.K., under the supervision of D. Mumford.

From 1989 to 2007, he was a faculty at the Georgia Institute of Technology, Atlanta. He is currently a Professor of mathematics and Head of the Mathematics Department at Michigan State University, East Lansing. He also served as a Program Director of the National Science Foundation in the Division of Mathematical Sciences from 2006 to 2007. His research interests include analysis, wavelets, and their applications to various areas in signal processing such as image processing, analog to digital conversion, and blind source separation.

Özgür Yılmaz (M'10) received the B.Sc. degrees in mathematics and in electrical engineering from Bogaziçi University, Istanbul, Turkey, in 1997, and the Ph.D. degree in applied and computational mathematics from Princeton University, Princeton, NJ, in 2001.

From 2002 to 2004, he was an Avron Douglis Lecturer at the University of Maryland, College Park. He joined the Mathematics Department at the University of British Columbia (UBC), Vancouver, BC, Canada, in 2004, where he is currently an Associate Professor. He is a member of the Institute of Applied Mathematics (IAM) and Institute for Computing, Information, and Cognitive Systems (ICICS), UBC. His research interests include applied harmonic analysis and signal processing.